

# District 2 Public Health

Zachary Taylor, M.D., M.S., Health Director 1280 Athens Street • Gainesville, Georgia 30507

PH: 770-535-5743 • FAX: 770-535-5958 • www.phdistrict2.org

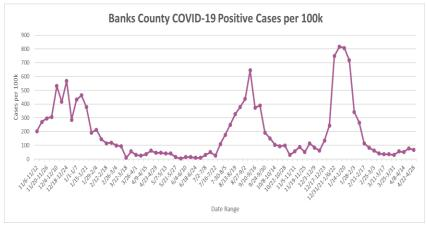
Banks, Dawson, Forsyth, Franklin, Habersham, Hall, Hart, Lumpkin, Rabun, Stephens, Towns, Union and White Counties

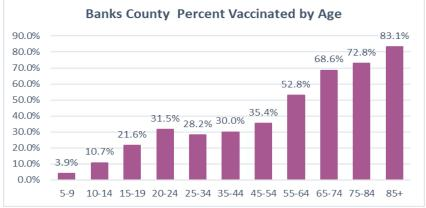
Date: May 2, 2022

District 2 Epidemiology Department Marie Brown, MPH Notifiable Disease Coordinator/ Epi lead marie.brown@dph.ga.gov • PH: 770-519-7661

#### **Banks County**

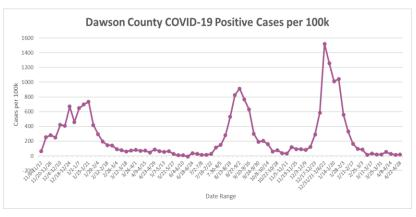
COVID-19 Cases		
Community level Transmissibility	Low	
Total Positive Cases	3,409	
14 Day Case Rate (per 100K)	35	
Percent Positive over last 2 weeks	5.1%	
Total Hospitalizations	348	
Total Deaths	84	
COVID-19 Vaccine		
Vaccines Administered	14,940	
Vaccines Administered per 100K	79,858	
One Dose:	6,621 (35% residents)	
Fully Vaccinated:	6,056 (32% residents)	

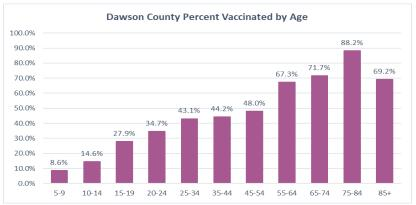




### **Dawson County**

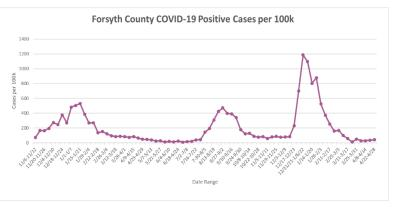
COVID-19 Cases		
Community level Transmissibility	Low	
Total Positive Cases	6,167	
14 Day Case Rate (per 100K)	37	
Percent Positive over last 2 weeks	4.3%	
Total Hospitalizations	396	
Total Deaths	97	
COVID-19 Vaccine		
Vaccines Administered	26,663	
Vaccines Administered per 100K	108,668	
One Dose:	11,465 (47% residents)	
Fully Vaccinated:	10,658 (43% residents)	

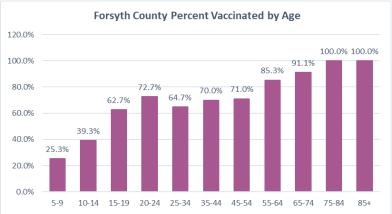




## Forsyth County

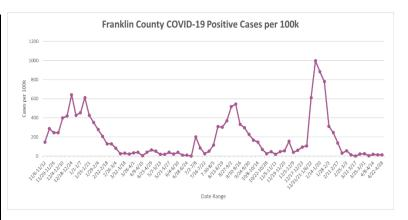
COVID-19 Cases		
Community level Transmissibility	Low	
Total Positive Cases	44,449	
14 Day Case Rate (per 100K)	78	
Percent Positive over last 2 weeks	6.7%	
Total Hospitalizations	1,547	
Total Deaths	381	
COVID-19 Vaccine		
Vaccines Administered	348,738	
Vaccines Administered per 100K	152,698	
One Dose:	145,089 (64% residents)	
Fully Vaccinated:	136,402 (60% residents)	

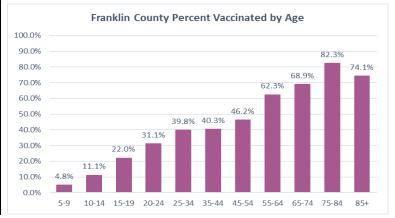




## Franklin County

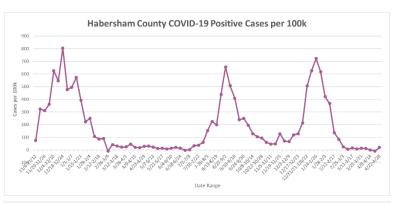
COVID-19 Cases		
Community level Transmissibility	Low	
Total Positive Cases	4,390	
14 Day Case Rate (per 100K)	N/A	
Percent Positive over last 2 weeks	1.8%	
Total Hospitalizations	265	
Total Deaths	78	
COVID-19 Vaccine		
Vaccines Administered	21,695	
Vaccines Administered per 100K	95,295	
One Dose:	9,594	
	(42% residents)	
Fully Vaccinated:	8,804	
	(39% residents)	

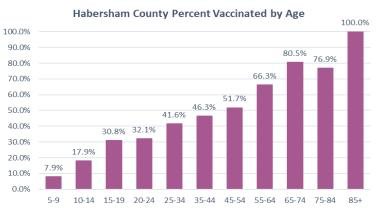




### **Habersham County**

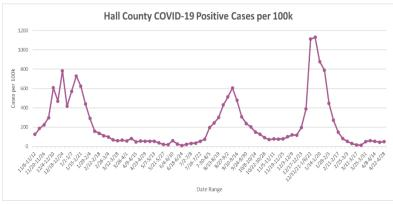
COVID-19 Cases		
Community level Transmissibility	Low	
Total Positive Cases	8,407	
14 Day Case Rate (per 100K)	20	
Percent Positive over last 2 weeks	2.8%	
Total Hospitalizations	722	
Total Deaths	240	
COVID-19 Vaccine		
Vaccines Administered	47,182	
Vaccines Administered per 100K	105,727	
One Dose:	20,824	
	(47% residents)	
Fully Vaccinated:	19,209	
	(43% residents)	

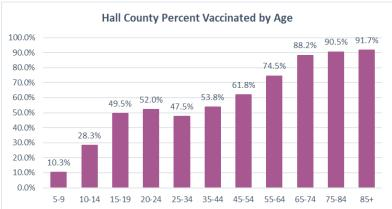




## Hall County

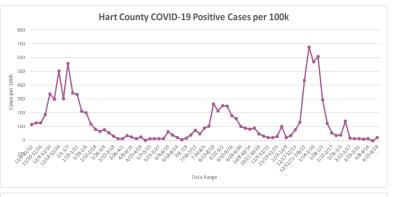
COVID-19 Cases		
Community level	Low	
Transmissibility		
Total Positive Cases	47,106	
14 Day Case Rate (per	43	
100K)		
Percent Positive over	6.1%	
last 2 weeks		
Total Hospitalizations	3,571	
Total Deaths	792	
COVID-19 Vaccine		
Vaccines Administered	239,129	
Vaccines Administered	120,366	
per 100K		
One Dose:	104,708	
	(53% residents)	
Fully Vaccinated:	96,660	
•	(49% residents)	

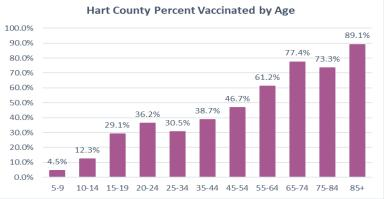




#### **Hart County**

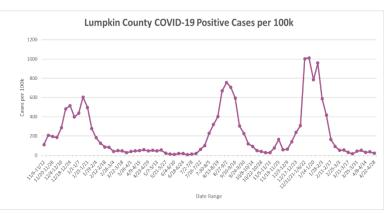
COVID-19 Cases		
Community level Transmissibility	Low	
Total Positive Cases	3,210	
14 Day Case Rate (per 100K)	N/A	
Percent Positive over last 2 weeks	4.3%	
Total Hospitalizations	205	
Total Deaths	61	
COVID-19 Vaccine		
Vaccines Administered	26,268	
Vaccines Administered per 100K	101,920	
One Dose:	11,339 (44% residents)	
Fully Vaccinated:	10,428 (40% residents)	

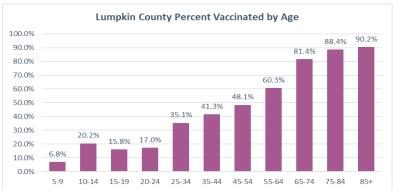




## **Lumpkin County**

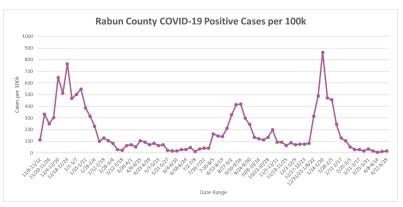
COVID-19 Cases		
Community level	Low	
Transmissibility		
Total Positive Cases	6,609	
14 Day Case Rate (per	62	
100K)		
Percent Positive over	8.7%	
last 2 weeks		
Total Hospitalizations	490	
Total Deaths	112	
COVID-19 Vaccine		
Vaccines Administered	31,186	
Vaccines Administered	96,247	
per 100K		
One Dose:	13,244	
	(41% residents)	
Fully Vaccinated:	12,238	
	(38% residents)	

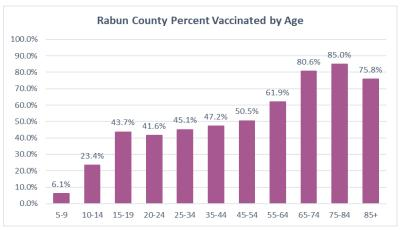




## Rabun County

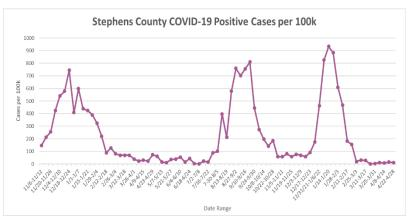
COVID-19 Cases		
Community level Transmissibility	Low	
Total Positive Cases	2,814	
14 Day Case Rate (per 100K)	N/A	
Percent Positive over last 2 weeks	5.1%	
Total Hospitalizations	257	
Total Deaths	80	
COVID-19 Vaccine		
Vaccines Administered	21,596	
Vaccines Administered per 100K	129,744	
One Dose:	8,914 (54% residents)	
Fully Vaccinated:	8,255 (50% residents)	

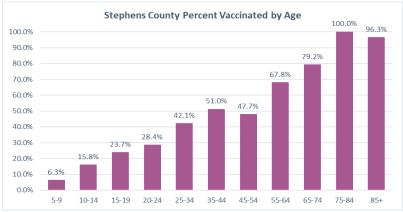




#### **Stephens County**

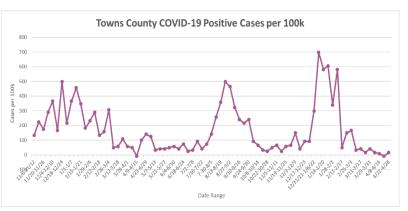
COVID-19 Cases		
Community level Transmissibility	Low	
Total Positive Cases	5,911	
14 Day Case Rate (per 100K)	23	
Percent Positive over last 2 weeks	4.5%	
Total Hospitalizations	392	
Total Deaths	132	
COVID-19 Vaccine		
Vaccines Administered	28,368	
Vaccines Administered per 100K	110,166	
One Dose:	12,209	
	(47% residents)	
Fully Vaccinated:	11,268	
	(44% residents)	

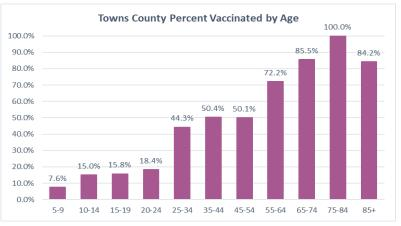




## **Towns County**

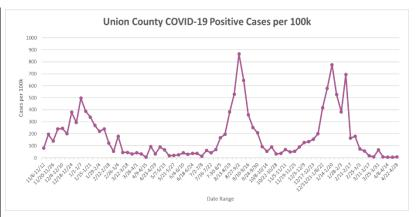
COVID-19 Cases		
C 1 1 1	Ψ.	
Community level	Low	
Transmissibility		
Total Positive Cases	2,051	
14 Day Case Rate (per	N/A	
100K)		
Percent Positive over	0.0%	
last 2 weeks		
Total Hospitalizations	209	
Total Deaths	89	
COVID-19 Vaccine		
Vaccines Administered	16,282	
Vaccines Administered	140,156	
per 100K		
One Dose:	6,614	
	(57% residents)	
Fully Vaccinated:	6,170	
	(53% residents)	

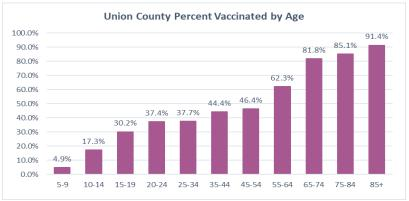




## **Union County**

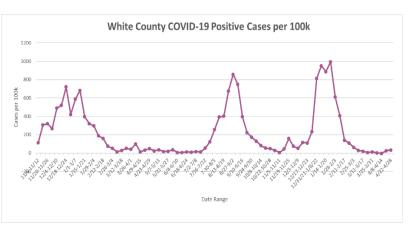
COVID-19 Cases		
Community level	Low	
Transmissibility		
Total Positive Cases	4,312	
14 Day Case Rate (per	24	
100K)		
Percent Positive over last	2.1%	
2 weeks		
Total Hospitalizations	406	
Total Deaths	141	
COVID-19 Vaccine		
Vaccines Administered	30,683	
Vaccines Administered per 100K	131,754	
One Dose:	12,552	
	(54% residents)	
Fully Vaccinated:	11,771	
-	(51% residents)	

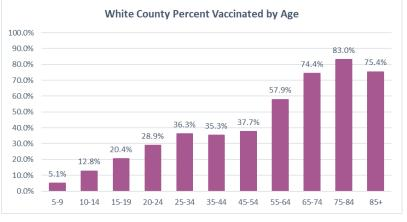




## White County

COVID-19 Cases				
Community level Transmissibility	Low			
Total Positive Cases	6,281			
14 Day Case Rate (per 100K)	50			
Percent Positive over last 2 weeks	7.8%			
Total Hospitalizations	476			
Total Deaths	143			
COVID-19 Vaccine				
Vaccines Administered	29,647			
Vaccines Administered per 100K	100,535			
One Dose:	12,479 (42% residents)			
Fully Vaccinated:	11,587 (39% residents)			





EPI SUMMARY: Data source Georgia DPH and SendSS. Cases include all confirmed and probable cases. Population data source Oasis, 2019. Time frame as of 11/06/2020 to 4/28/2022. Vaccines introduced 12/19/2020 – decline noted in cases after vaccine implementation. Vaccine data includes number of vaccines administered in each county in District 2 and vaccines administered per 100,000 (of the total county population). Vaccine data also shows number of one dose received and percentage of residents as well as 2 doses received, and percentage of residents vaccinated.

\*Graph above shows weekly changes in COVID cases. The case rate reported in the graph is approximately half of the 14-day case rate.

<sup>\*</sup>Vaccine graph shows percentage of individuals vaccinated by age group.

COVID-19 Community Levels – Use the Highest Level that Applies to Your Community				
New COVID-19 Cases Per 100,000 people in the past 7 days	Indicators	Low	Medium	High
Fewer than 200	New COVID-19 admissions per 100,000 population (7-day total)	<10.0	10.0-19.9	≥20.0
	Percent of staffed inpatient beds occupied by COVID-19 patients (7-day average)	<10.0%	10.0-14.9%	≥15.0%
200 or more	New COVID-19 admissions per 100,000 population (7-day total)	NA	<10.0	≥10.0
	Percent of staffed inpatient beds occupied by COVID-19 patients (7-day average)	NA	<10.0%	≥10.0%

For more information regarding Community Levels, please visit <a href="https://www.cdc.gov/coronavirus/2019-ncov/science/community-levels.html">https://www.cdc.gov/coronavirus/2019-ncov/science/community-levels.html</a>

### Georgia Flu Surveillance Update: Week 16 (Ending April 23, 2022)

As of Week 16, Georgia flu activity is minimal= 1 (on the scale of 1-13). Activity levels are based on the percent of outpatient visits in Georgia due to Influenza-like illness during this timeframe.

For the corresponding week, the percentage of outpatient visits for Influenza-like Illness was 1.9%, the number of influenza-associated death was 1; the number of Metro Area Influenza Hospitalizations was 16; and reported Influenza Outbreak was 1.

#### Getting the flu shot is the best thing you can do to protect yourself and others.

District 2 health departments have flu vaccines available. Please contact your local health department for information on how to get your Flu vaccine at <a href="http://phdistrict2.org/?page">http://phdistrict2.org/?page</a> id=597.

To learn more about how to protect yourself against flu, visit DPH website at <a href="https://dph.georgia.gov/epidemiology/influenza/seasonal-flu-influenza">https://dph.georgia.gov/epidemiology/influenza/seasonal-flu-influenza</a> and CDC website at <a href="https://www.cdc.gov/flu/">https://www.cdc.gov/flu/</a>